# **AMERICAN SANGE**

QUALITY PROFESSIONAL COOKING EQUIPMENT

# 30" ICONICA RANGES (DUAL FUEL)

## PERFORMER OPEN BURNERS



### **RANGE TOP FEATURES**

- True commercial lift-off burners for easy cleaning.
- Three sizes of burners to serve your everyday needs:
   25,000 BTU (lg), 18,000 BTU (med), 12,000 BTU (sm)
- Variable flame settings for all Performer open burners.
- Automatic, electronic re-ignition.
- Continuous cast iron grates allow for easy transfer of pots and pans across the entire cooking surface.
- Porcelainized burner pans catch spills and lift out for easy cleaning.
- Dual action valves provide easy, safe operation.
- Stainless steel Island Back trim included and installed.

### **OVEN FEATURES**

### 30" Convection Oven (5.0 c.f.)

Bake element 3,500 watts Broil element 3,500 watts

Convection element 2,500 watts

Modes: Bake, Convection Bake, Broil, Fan, Roast, Convection Roast, Warm, Proof, Dehydrate, Clean

- Red lights indicate oven functions.
- The Advanced Cooking System creates uniform air flow by cycling different elements depending on cooking mode.
- Two chrome plated, heavy-duty racks with six positions on heavy gauge chrome side supports.
- Eight-pass broiler provides rapid searing with 3,500 watts of power.
- Large oven accommodates full size commercial sheet pans.
- Oven lights controlled by switch on front panel. Oven front construction is a durable, precision-made one piece frame.

# AMERICAN RANGE

ARROB304DF Shown with optional leg caps.



ARROB304DF

### CONVECTION OVEN TECHNOLOGY



Balanced heat distribution is essential when baking, roasting, and dehydrating food. The American Range convection oven technology features a convection motor and louvered side panels to enhance uniform heat distribution throughout the large oven cavity.

The strategic placement of

The strategic placement of the convection fan ensures consistent heat distribution.

### CONVECTION OVENS ARE GREEN TECHNOLOGY

The highly efficient design of the Convection Oven uses less gas versus a standard oven.

### **BURNER CONFIGURATIONS**

● 25,000 BTU (lg) ● 18,000 BTU (md) ● 12,000 BTU (sm)

### **CUSTOMIZE YOUR RANGE**

Pick any RAL color to match the color that best suits your lifestyle.





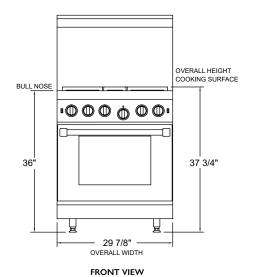
See ralcolorchart.com for color options for the front panel and toe kick. Knobs cannot be customized.

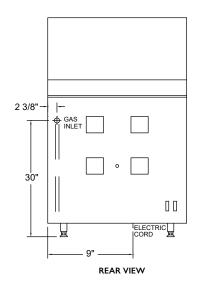


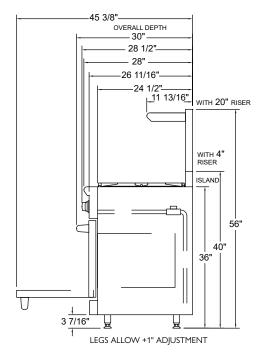


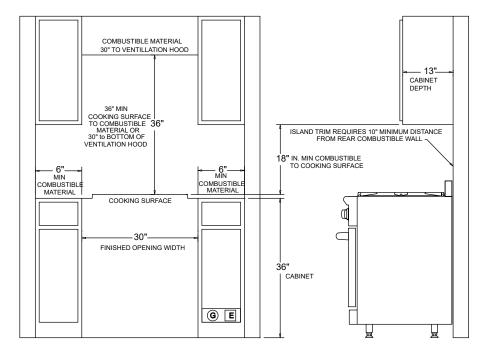
### **30" PERFORMER ICONICA RANGES – DUAL FUEL**

### **OPEN BURNERS/ELECTRIC OVEN**









### SIDE VIEW

MUST SHIP FROM FACTORY WITH PROPER GAS TYPE N=Natural gas L= LP Gas. Must provide N or L after model number for type of gas needed. (Example: ARR305DF-L). Must specify elevation if over 2000 ft. when ordering.

\* ELECTRICAL REQUIREMENTS

4-wire, 240VAC, 30 AMP

A manual gas shut-off valve must be installed external to the appliance, in a location accessible from the front, for the purpose of shutting off the gas supply. This is a vented appliance. To be used in conjunction with a suitable vent hood only.

\*\*The American Range Company continually improves its products and reserves the right to change materials, specifications and dimensions without notice. This unit is manufactured for residential use only.

(@] E RECOMMENDED LOCATION OF GAS AND ELECTRICAL SUPPLY ISLAND OR PENINSULA INSTALLATIONS 10" MINIMUM CLEARANCE FROM BACK OF RANGE TO COMBUSTIBLE SURFACE

ISLAND TRIM 0 IN. CLEARANCE TO NON COMBUSTIBLE SURFACE NO SIDE WALL ABOVE COOKING SURFACE

### **TECHNICAL SPECIFICATIONS**

Overall Oven Capacity	5.0 CU. FT. (30" Oven)	Electrical Supply	240 VAC 30 AMP 60 Hz Single Phase	
Oven Cavity Dimensions	25 3/4" W × 20 1/2" D × 16 1/2" H (654 × 521 × 419)	Gas Supply	7" W.C. Natural, 11" W.C. Propane	
Surface Burner Rating	25,000 BTU (lg) - 18,000 BTU (md) - 12,000 BTU (sm)	Broil Element	3,500 watts	
Griddle Burner Rating	20,000 BTU for every 11" section	Bake Element	3,500 watts	
Grill Burner Rating	Burner Rating 15,000 BTU for every 11" section		2,500 watts	
Total Gas Shipping				

Model Number	Description	Overall Dimensions	Connection Rating	Weight	Crated Dimension
ARROB304DF	4 burners	29 7/8" W x 30" D x 37 3/4" H (759 x 762 x 959)	80,000 BTU (23 kW)	372 Lbs (169 kg)	32" W x 31" D x 45 1/2" H (813 x 788 x 1156)

### **ACCESSORIES**

1" Island Back (standard)	ARR-48SIB	Porcelainized Broiler Pan	ARR-GDCOV12-S	Wok Adapter	ARR-WOK
1" Island Back (welded)	ARR-48IB	Stainless Steel Curb Base	ARR48CB	Extra Oven Rack – 30" Oven	R31037
4" Stub Back	ARR-484SB	Stainless Steel Leg Caps (2)	ARR-2LC	Easy Glide Rack 30"	R31033
20" High Back with Shelf	ARR-4821HBS	12" Cutting Board	ARR-CUTB-12		